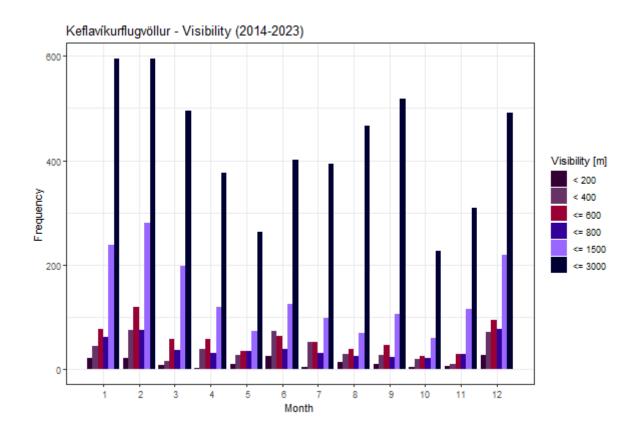
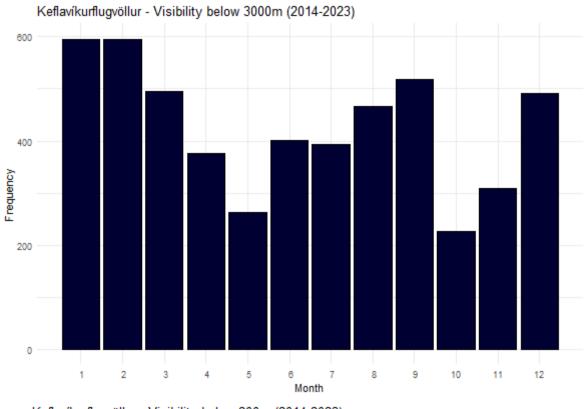
BIKF AERODROME CLIMATOLOGY

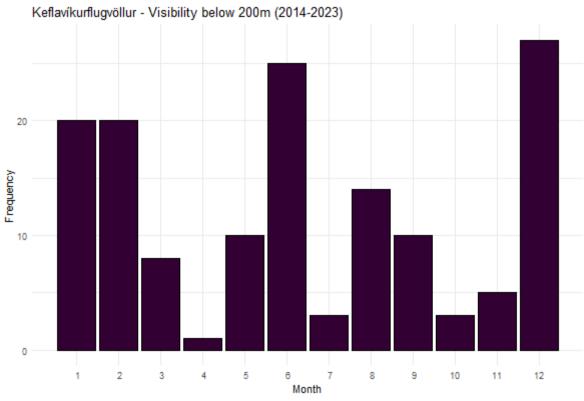
The climatology is derived from METAR observations from the airport, sent every 30 minutes, and from SPECI observations, sent at any time during significant weather changes.

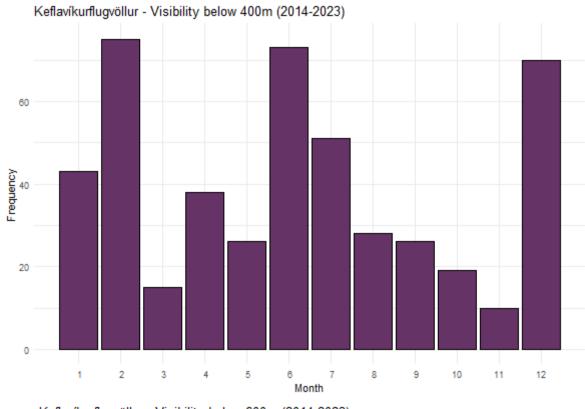
VISIBILITY

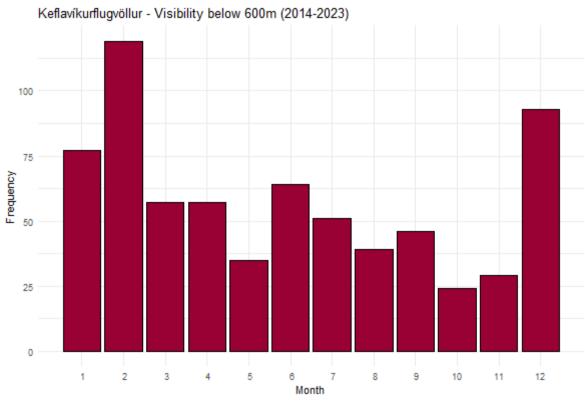
Frequency of instances when the visibility (in m) is below significant levels. Total number of records: 176788.

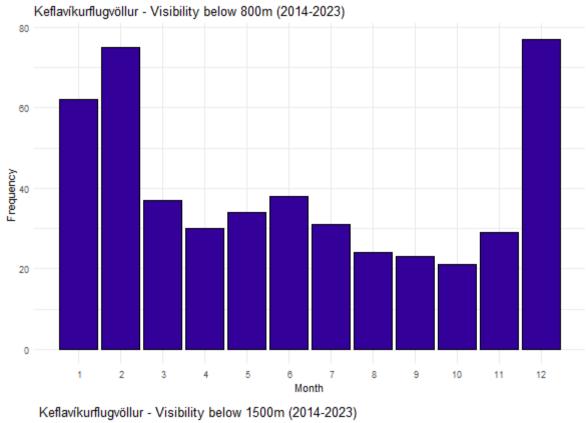


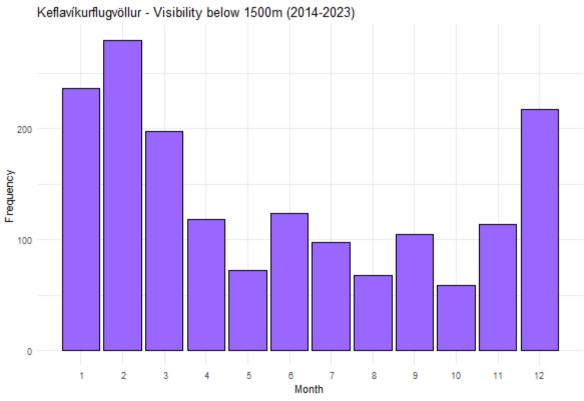






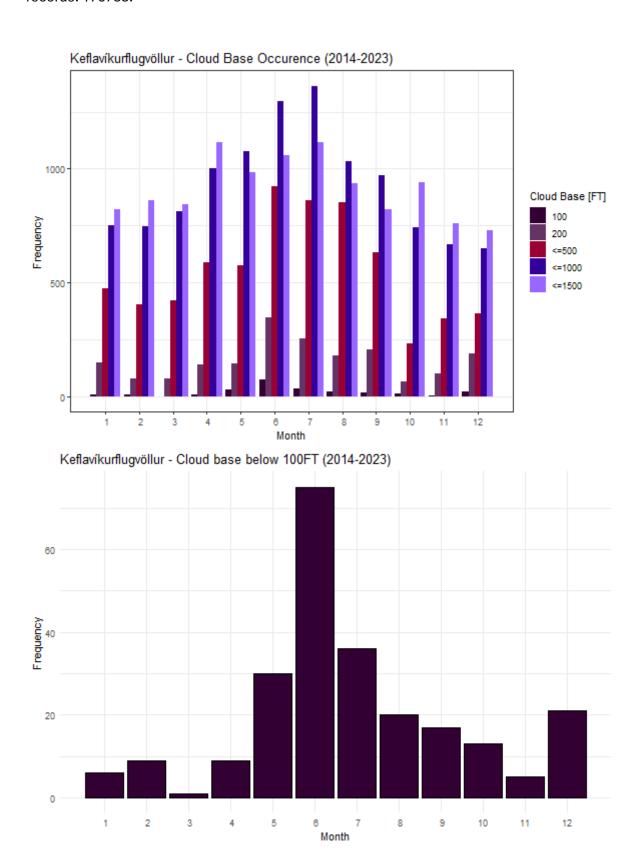


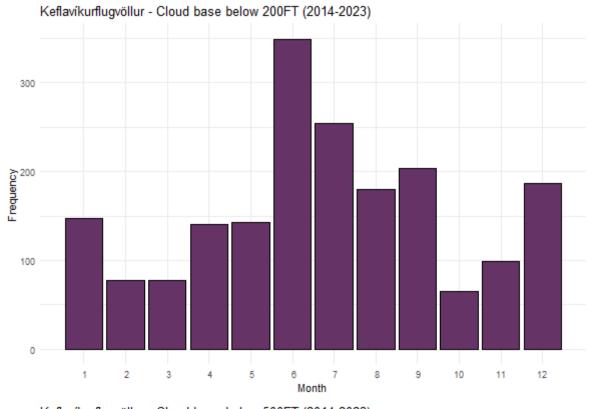


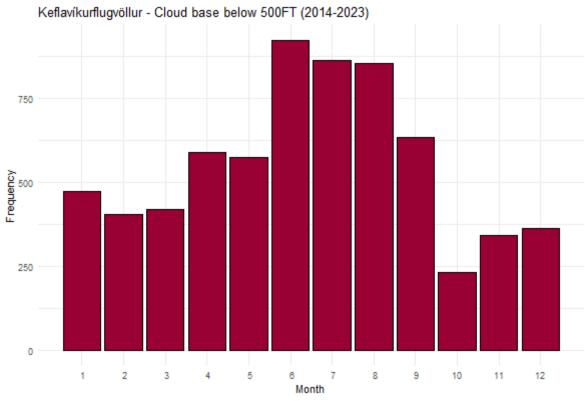


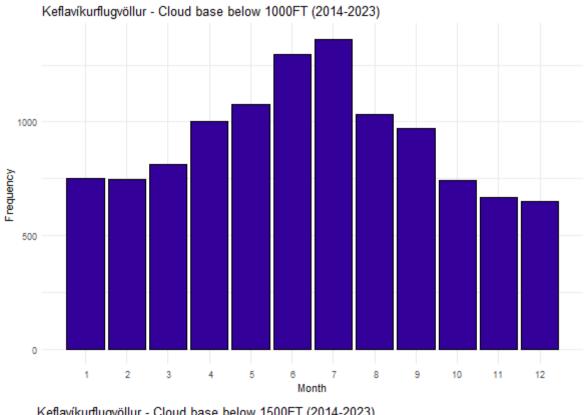
CLOUD BASE

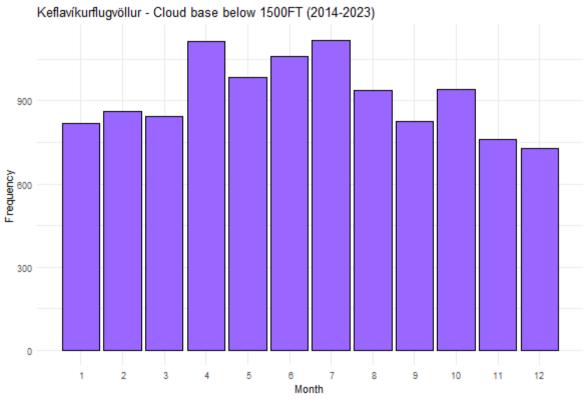
Frequency of instances when the cloud base (in ft) is below significant levels. Total number of records: 176788.



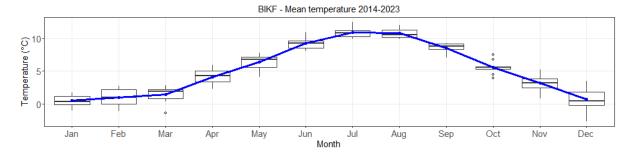








TEMPERATURE

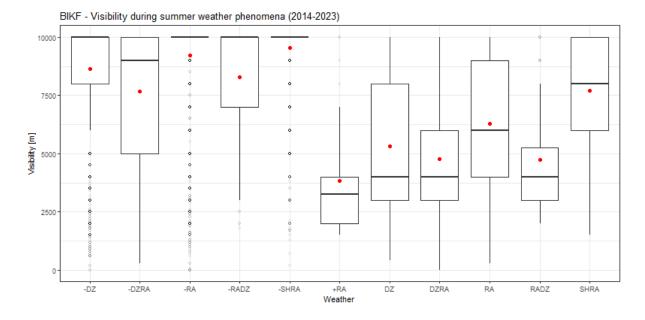


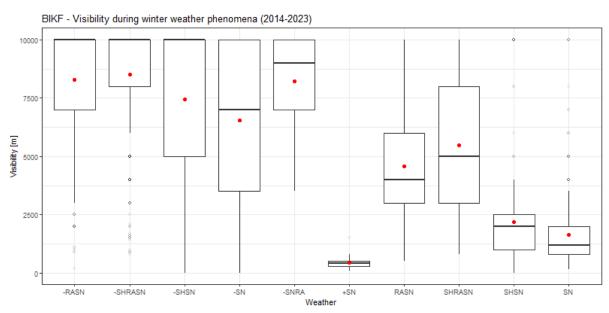
	Jan	Feb	Mar	Apr	May	Jun	Jul	Aug	Sep	Oct	Nov	Dec
Mean temperature °C	0.6	1.0	1.4	4.2	6.4	9.2	10.9	10.8	8.5	5.6	3.3	8.0
Max temperature °C	10	9	9	13	15	19	20	18	16	14	11	9
Day of max T	2014-01-28	2023-02-13	2021-03-18	2019-04-30	2020-05-23	2020-06-21	2017-07-27	2014-08-11	2022-09-07	2014-10-07	2022-11-13	2019-12-02
Min temperature °C	-10	-11	-12	-8	-4	3	5	3	-1	-4	-8	-12
Day of min T	2023-01-16	2019-02-02	2023-03-11	2021-04-05	2015-05-06	2021-06-16	2023-07-05	2018-08-30	2020-09-25	2018-10-27	2015-11-20	2022-12-30

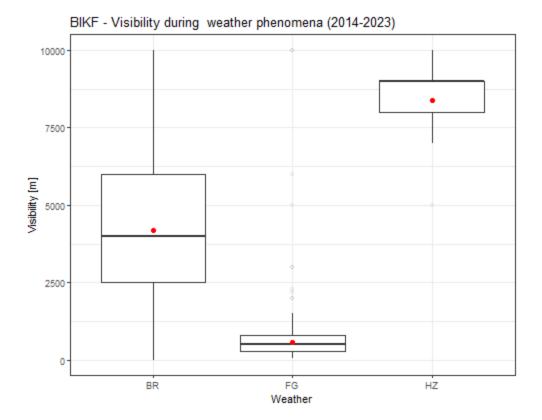
WEATHER AND VISIBILITY

Boxplot showing the visibility (in meters) associated with each type of weather. Visualized are types of weather which occurred at least 10 times during the reference period.

Total number of records of summer weather (liquid precipitation) are 26704, winter weather (solid precipitation) 6361 and non-weather related phenomena 7869.

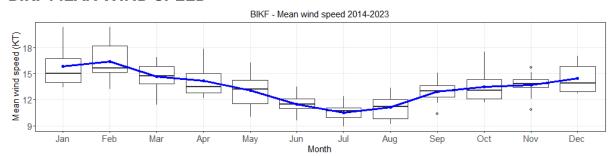






WIND

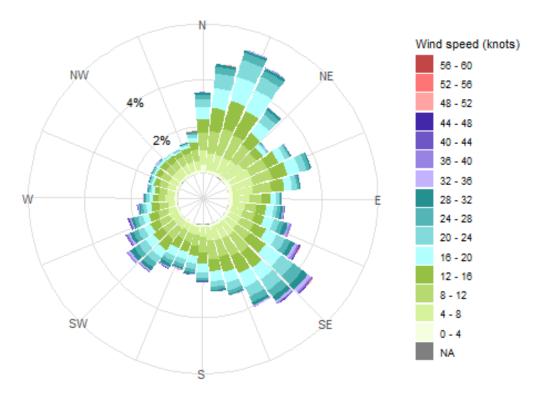
BIKF MEAN WIND SPEED



	Jan	Feb	Mar	Apr	May	Jun	Jul	Aug	Sep	Oct	Nov	Dec
Mean wind speed KT	15.9	16.4	14.7	14.2	13.1	11.4	10.5	11.1	12.9	13.5	13.7	14.5
Max wind speed KT	53.0	57.0	55.0	51.0	45.0	35.0	37.0	39.0	46.0	44.0	53.0	49.0
Day of max wind speed	2022-01-06	2020-02-14	2015-03-14	2023-04-07	2021-05-28	2014-06-24	2020-07-17	2014-08-31	2022-09-25	2019-10-04	2017-11-05	2021-12-05
Mean gust KT	41.5	42.3	40.5	39.4	38.1	32.7	32.4	35.4	38.1	39.2	39.9	40.6
Max gust KT	72.0	79.0	75.0	65.0	64.0	44.0	50.0	54.0	62.0	62.0	75.0	69.0
Day of max gust	2022-01-06	2017-02-08	2015-03-14	2023-04-07	2021-05-28	2015-06-16	2020-07-17	2014-08-31	2015-09-09	2019-10-04	2014-11-30	2019-12-10

WIND ROSE BIKF 2014-2023

BIKF
No. of observations: 194330. Calm: 0.3%

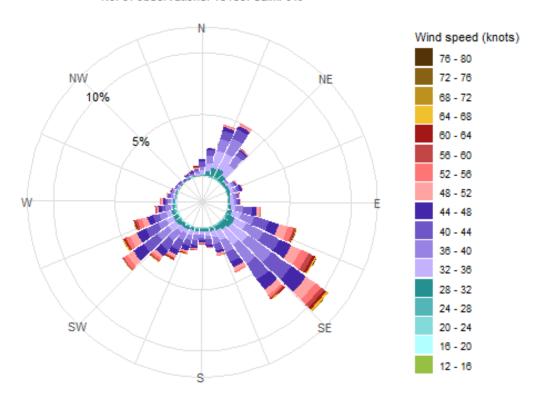


Icelandic Meteorological Office 10. maí 2024

WIND ROSE GUSTS BIKF 2014-2023

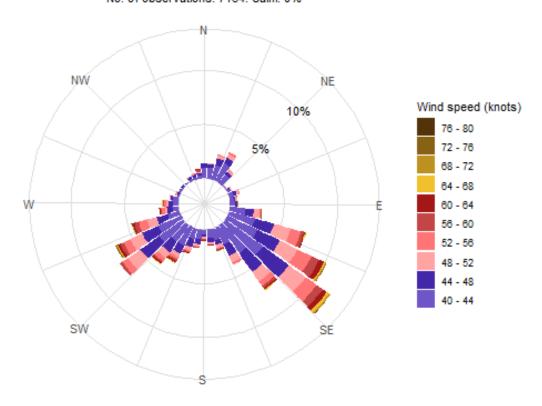
BIKF

No. of observations: 15139. Calm: 0%



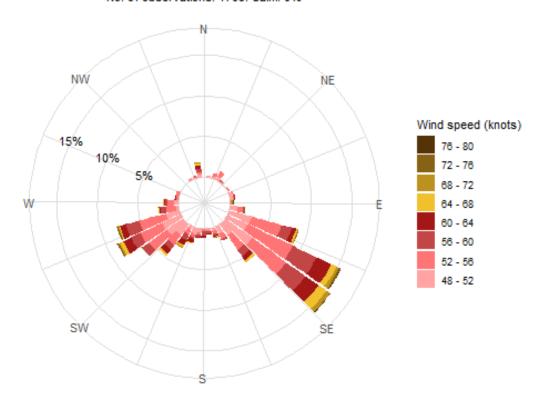
WIND ROSE GUSTS EXCEEDING 40 KT BIKF 2014-2023

BIKF
No. of observations: 7164. Calm: 0%



WIND ROSE GUSTS EXCEEDING 50 KT BIKF 2014-2023

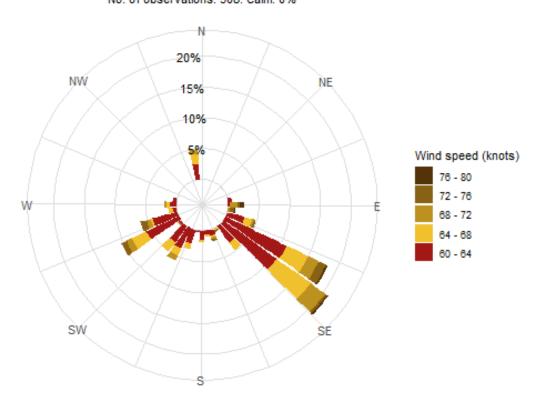
BIKF
No. of observations: 1709. Calm: 0%



WIND ROSE GUSTS EXCEEDING 60 KT BIKF 2014-2023

BIKF

No. of observations: 308. Calm: 0%



WIND ROSE BIKF GUSTS EXCEEDING 70 KT 2014-2023

BIKF
No. of observations: 36. Calm: 0%

